

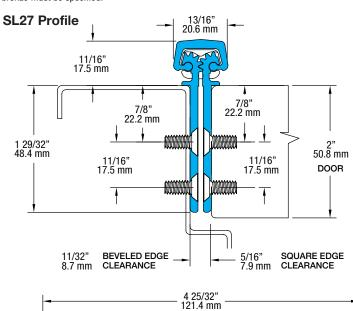
Concealed Geared Hinges

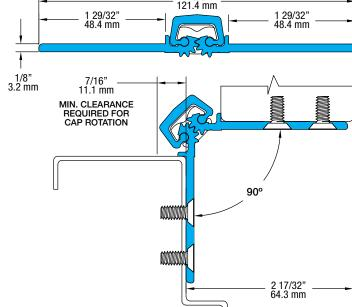
SL27 85" LL

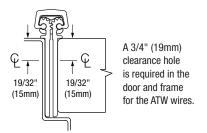
All dimensions are measured in inches and [millimeters] from the top of the door to the centerline of the holes and ATW panels.

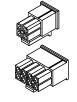
Choose location for ATW prep. ATW4 = 1 location; ATW8 = 1 location; and ATW12 = 1 location.

NOTE: For 90-degree openings, please specify at time of order for no upcharge. There will be an upcharge for 90-degree ATW cover plates when ordered separately and clear or bronze must be specified.









4-pin and/or 8-pin connectors are supplied at the end of the 8" (203.2mm) lead.

50 fasteners / 32 bearings

HOLES			ATW LOCATIONS
1 1/2 [38.1] ——	00	00	□ 0 [.0]
3 1/2 [88.9] ——		ı	
5 1/2 [139.7] ——	00	J I	
10 [254.0] ——	•	0	—— 11 3/4 [298.5]
15 [381.0] ——		0	—— 14 5/16 [363.5] —— 16 7/8 [428.6]
20 [508.0] ——		o	—— 22 [558.8 <u>]</u>
			24 9/16 [623.9]
25 [635.0] ——		0	—— 27 1/8 [689.0]
30 [762.0] ——		0	
			—— 32 1/4 [819.2]
35 [889.0] ——	。 [0	—— 34 13/16 [884.2]
			—— 37 3/8 [949.3]
			—— 39 15/16 [1014.4]
42 1/2 [1079.5] ——	•	0	
			—— 45 1/16 [1144.6]
			—— 47 5/8 [1209.7]
50 [1270.0] ——	·	٥	—— 50 3/16 [1274.8]
			—— 52 3/4 [1339.9]
55 [1397.0] ——	•	٥	
			—— 57 7/8 [1470.0]
60 [1524.0] ——	° [٥	—— 60 7/16 [1535.1]
			—— 63 [1600.2]
65 [1651.0] ——	•	0	
			—— 68 1/8 [1730.4]
70 [1778.0] ——	l° I	0	—— 70 11/16 [1795.5]
	18		—— 73 1/4 [1860.6]
75 [1905.0] ——		0	
79 1/2 [2019.3] ——		00	
81 1/2 [2070.1] —	00	00	
83 1/2 [2120.9] —	00	00	
	ШШ	ш	→ 85 [2159.0]