

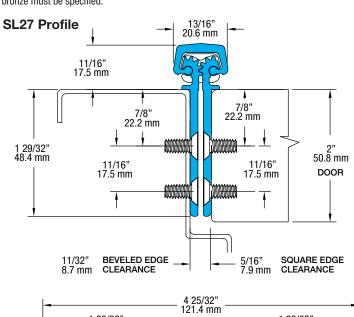
Concealed Geared Hinges

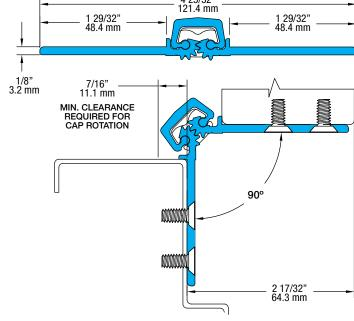
SL27 95" LL

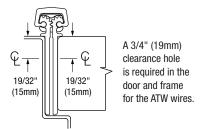
All dimensions are measured in inches and [millimeters] from the top of the door to the centerline of the holes and ATW panels.

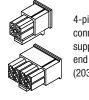
Choose location for ATW prep. ATW4 = 1 location; ATW8 = 1 location; and ATW12 = 1 location.

NOTE: For 90-degree openings, please specify at time of order for no upcharge. There will be an upcharge for 90-degree ATW cover plates when ordered separately and clear or bronze must be specified.









4-pin and/or 8-pin connectors are supplied at the end of the 8" (203.2mm) lead.

58 fasteners / 36 bearings

HOLES		ATW LOCATIONS
1 1/2 [38.1] —— 3 1/2 [88.9] —— 5 1/2 [139.7] ——	00 00	0 [.0]
10 [254.0] ——		—— 11 5/8 [295.3]
15 [381.0] ——	。	—— 14 3/16 [360.4] —— 16 3/4 [425.5]
20 [508.0] ——		—— 21 7/8 [555.6 <u>]</u>
25 [635.0] ——	。 . 。	24 7/16 [620.7] 27 [685.8]
30 [762.0] ——	0 0	—— 32 1/8 [816.0]
35 [889.0] ——	o o	34 11/16 [881.1] 37 1/4 [946.2]
40 [1016.0] ——	000	40.0/0[4070.0]
43 3/4 [1111.3] ——	0 0	—— 42 3/8 [1076.3] —— 44 15/16 [1141.4]
47 1/2 [1206.5] ——	• •	
51 1/4 [1301.8] ——	o n o	—— 50 1/16 [1271.6] —— 52 5/8 [1336.7]
55 [1397.0] ——	000	
60 [1524.0] ——	0	—— 57 3/4 [1466.9] —— 60 5/16 [1532.0] —— 62 7/8 [1597.0]
65 [1651.0] ——		
70 [1778.0] ——		
75 [1905.0] ——	000	70 170 [1007.4]
80 [2032.0] ——	0 0	
85 [2159.0] ——		—— 83 3/8 [2117.7]
89 1/2 [2273.3] —— 91 1/2 [2324.1] —— 93 1/2 [2374.9] ——		→ 95 [2413.0]