11 5/8 [295.3]

14 3/16 [360.4] 16 3/4 [425.5]

32 1/8 [816.0]

37 1/4 [946.2]

52 5/8 [1336.7]

34 11/16 [881.1]



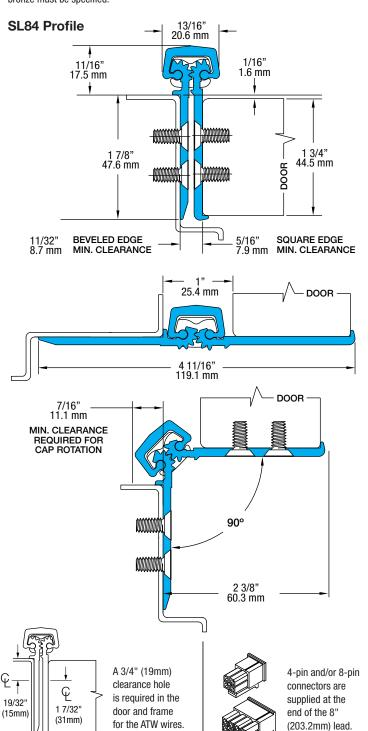
Concealed Geared Hinges

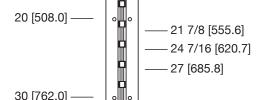
SL84 95" HD

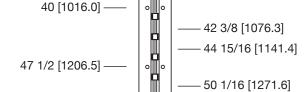
All dimensions are measured in inches and [millimeters] from the top of the door to the centerline of the holes and ATW panels.

Choose location for ATW prep. ATW4 = 1 location; ATW8 = 1 location; and ATW12 = 1 location.

NOTE: For 90-degree openings, please specify at time of order for no upcharge. There will be an upcharge for 90-degree ATW cover plates when ordered separately and clear or bronze must be specified.







55 [1397.0] -

